AUT UNIVERSITY LIBRARY

Guide to depositing a thesis, dissertation or exegesis

If you need help with depositing or have questions, contact the Administrator:
email: scommon@aut.ac.nz phone: (09) 921 9999 ext 6066
Consult the FAQs on the AUT Library website:
http://aut.ac.nz.libguides.com/content.php?pid=241787&sid=2115647#7663044

Prepare your files before you begin the deposit process

Depending on the nature of your thesis/dissertation/exegesis, you will need to deposit one or more files on Scholarly Commons:

(i) The "whole thesis" file containing the complete text of the thesis/dissertation/exegesis should be in PDF format. The filename should be constructed from your own name, for example for an author named Jane Doe, the whole thesis file should be saved as **DoeJ.pdf**

(ii) If your thesis/dissertation/exegesis contains any third party copyright material for which you have not obtained the copyright owner's permission, you must also supply a digital copy of your document from which this material has been removed. When you remove such material, you should replace it with a statement such as: *This image has been removed by the author of this thesis for copyright reasons.* If possible, when removing material from the digital copy, retain the pagination of the original document. The filename of this version should follow the same naming format as the whole thesis, but with '2' added, eg **DoeJ2.pdf**. Deposit both the "whole thesis" file and this version.

(iii) Supplementary files - if your work includes images, sound or movie files (i.e. created by you) that are separate from the text of your exegesis, you are encouraged to deposit these as supplementary files. We will accept files in any format and endeavour to make them available online. Filenames should indicate the content.

All AUT PCs have Primo PDF converter software which you can use to convert your document(s) to Adobe Acrobat PDF format. If you need assistance with this, please contact the IT Service Desk. You can drop into one of the Open Access Computer Labs where IT staff can assist, phone on 09 921 9999 ext 9888 or place an online enquiry: https://ithelp.aut.ac.nz .

If you are off-campus and do not have the conversion software on your computer, you can use a free PDF conversion facility for 5 items online at https://acrobat.com/#page=signup_only&su=1

If you are unable to convert your file(s) to PDF, please deposit in any format and the AUT Scholarly Commons Administrator will convert to PDF.

Do not set any security on your file(s) as this will be done by the Administrator before your work is made available on AUT Scholarly Commons.

Before beginning the deposit process, create a Word file containing the abstract of your thesis/dissertation/exegesis as you will need to copy and paste this onto the online deposit form.

Keywords: during the deposit process you will be asked to enter up to 6 keywords or phrases which describe your research. Adding these to AUT Scholarly Commons will help make your work more visible to people using search engines. It is a good idea to think about the most appropriate keywords and to jot these down before you begin the deposit. If applicable, you should include your research methodology as one of the keywords/phrases.

Begin the deposit process

During the deposit process, you must enter an email address for either an AUT email account or any other email account that you access regularly. This will enable you to save the details as you proceed so that you do not necessarily have to complete the deposit in one session. It will also be the address to which emails about your deposit will be sent. If you have already prepared your files, the deposit process should not take you very long. You will be given the opportunity to view the data you have entered and to make changes before completing the process.

Go to the AUT Scholarly Commons website: http://aut.researchgateway.ac.nz/ or navigate from the AUT Library homepage http://www.aut.ac.nz/library/ .

Click **Deposit your thesis**

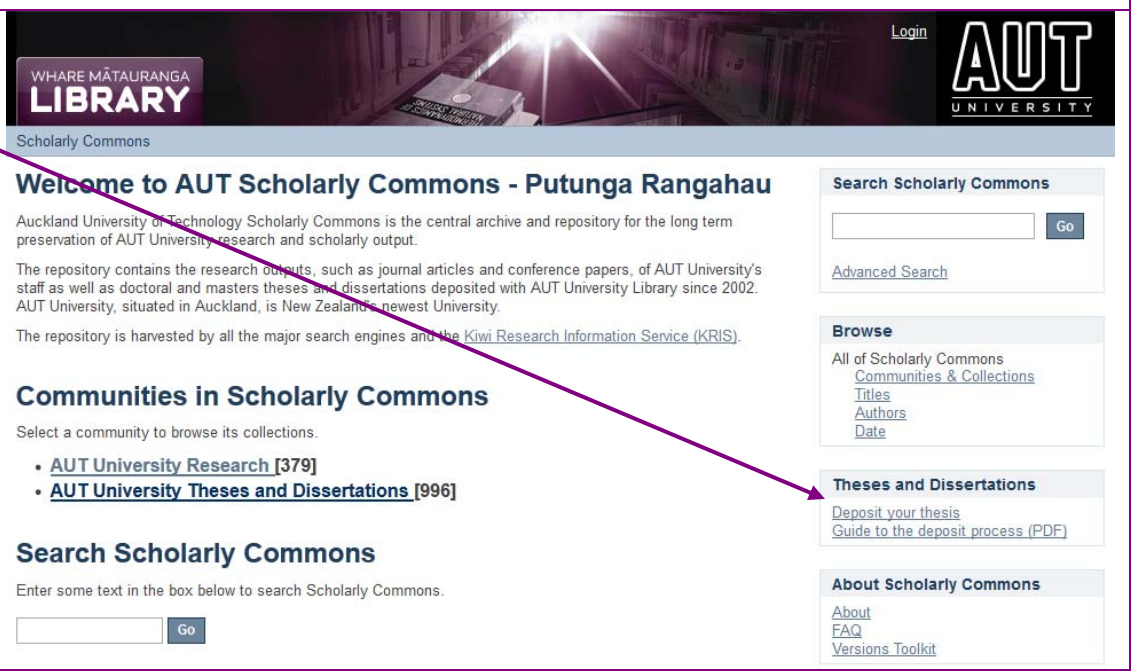

The first step is a security measure.

Type the displayed characters into the box

Click **Deposit my thesis**

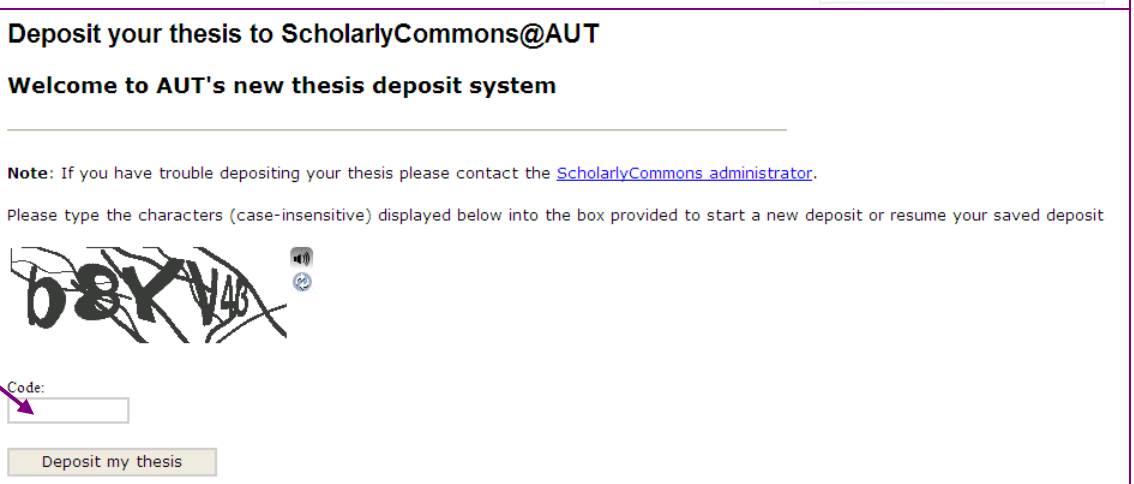

Step 1 – Describe your thesis

AUT Scholarly Commons has 3 separate collections for Doctoral theses, Masters theses and Masters dissertations. To begin your deposit, use the drop down menu to choose the appropriate **collection** in which to deposit your work. If you are depositing an exegesis, remember that your whole project will have been either a thesis or a dissertation and choose the collection accordingly.

Continue by completing all the boxes on the screen and selecting from the drop-down lists as appropriate.

Step 2 – 3rd party copyright information

The next step requires you to answer questions about material for which you do not own the copyright. The questions that appear will depend on the answer you select for the first and subsequent questions. If you are unsure about the appropriate answer to any question in this step, please save your deposit and seek advice from the Research and Postgraduate Coordinator, Robyn Ramage ext 8519, or read the FAQs on the Scholarly Commons website.

Step 3 – Upload files

On this page you will upload the PDF file(s) that you prepared before beginning the deposit as well as any supplementary files (movies, audio files, etc) that you wish to supply. Please note where files are required as opposed to optional.

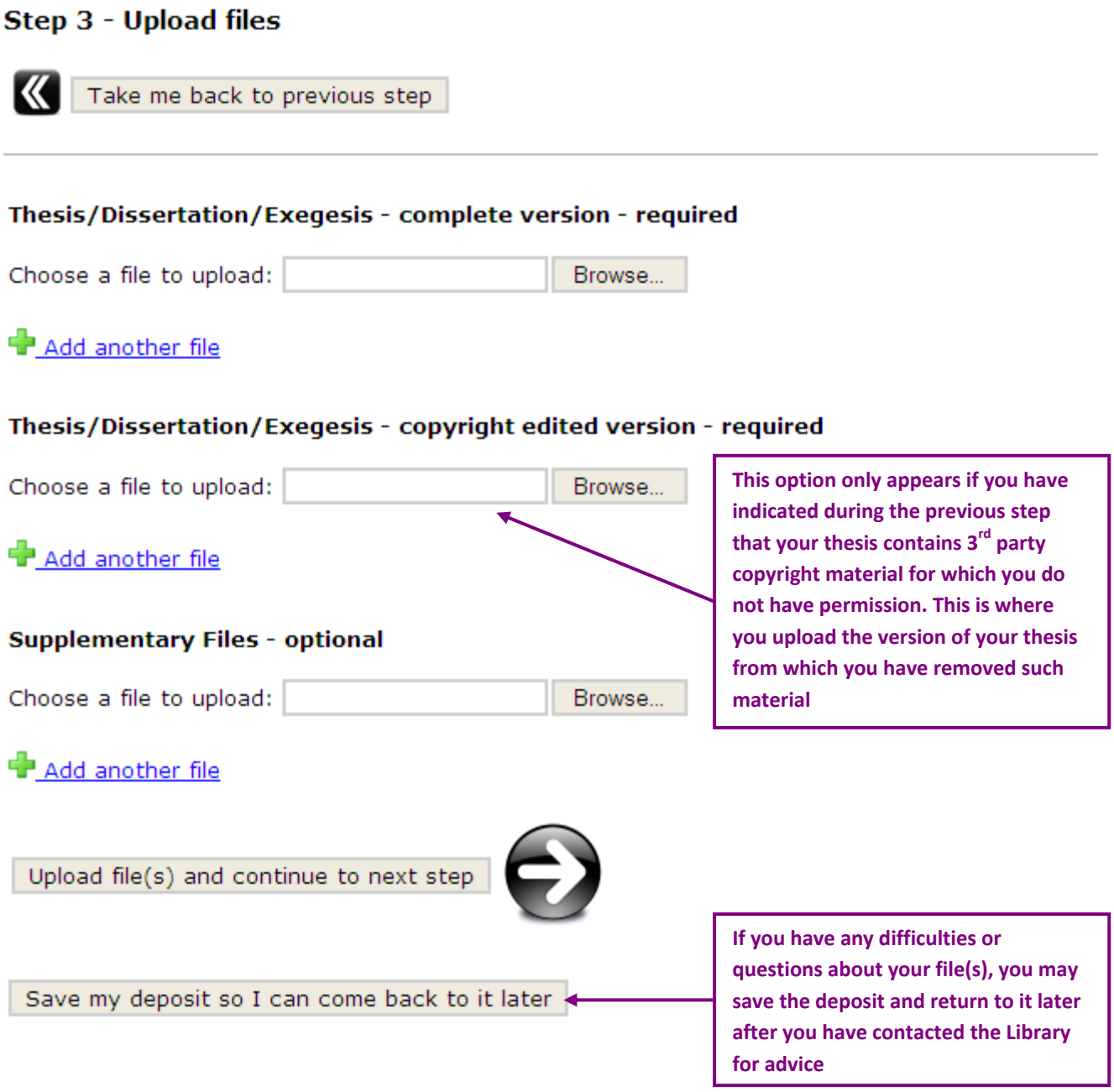

Step 4 – Embargo information

Where appropriate, you may apply to have an embargo (i.e. period of restricted access) for your thesis/dissertation/exegesis by using form D18 (doctoral theses) or PG18 (masters theses/dissertations). This requires the approval of the Associate Dean of your faculty. If an embargo has been approved, please indicate this here and provide the end date. You may also place an embargo on any supplementary file(s) that you have uploaded in the previous step.

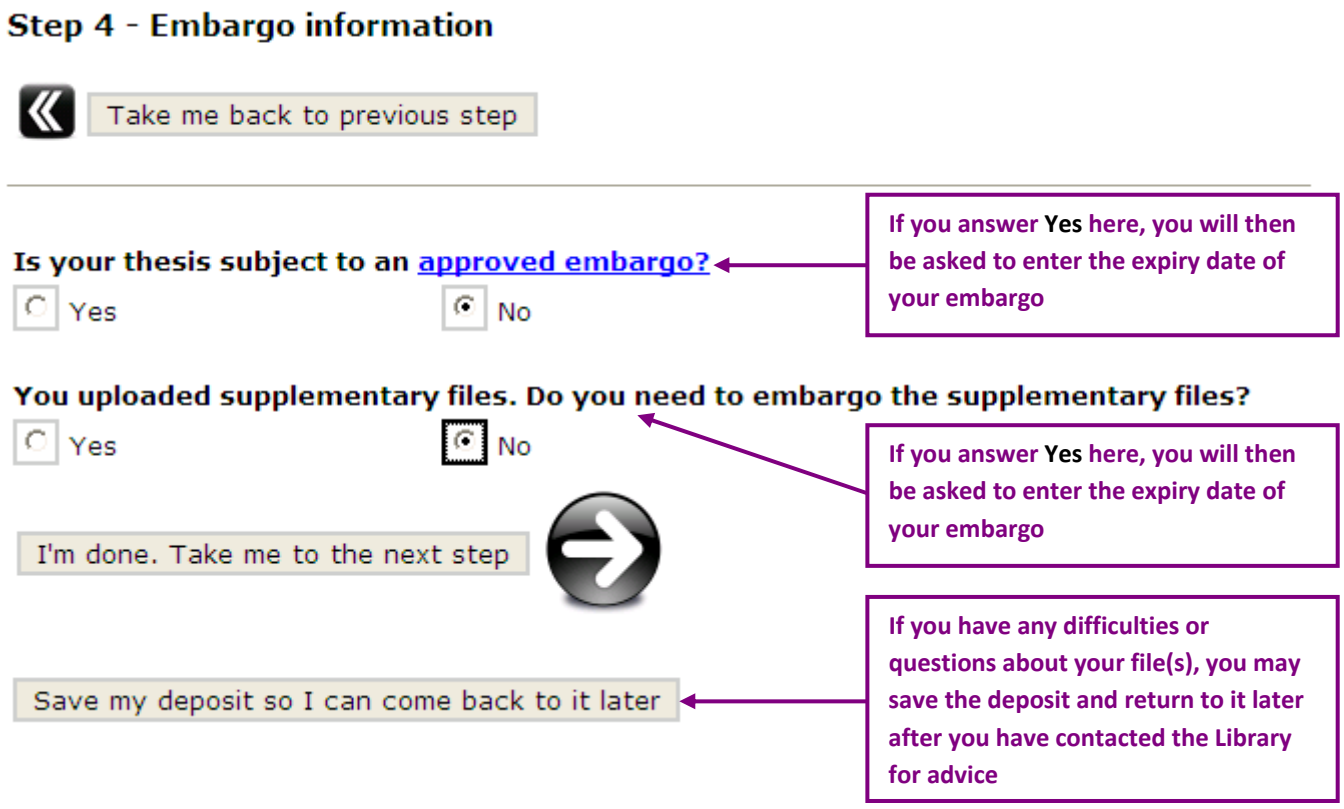

Step 5 – Verify deposit

At this step you can see the information you have entered and the files you have uploaded.

Step 5 - Verify deposit

Take me back to previous step

The details of your thesis deposit are displayed below for confirmation. If you wish to change any of this information, please click the corresponding "Change" button next to the section. Because some questions in this process depend on earlier pieces of information, you will need to step through all subsequent steps. You will not need to re-enter any information unless you wish to change something.

Thesis Description	Change any of these
Collection to deposit to:	Masters Theses
Author:	Doe, Jane
Email Address:	jane.doe@gmail.com
Thesis Title:	The best little thesis in the known universe
Year submitted for examination:	2009
Degree:	Master of Philosophy
Language:	English
Keywords:	Academic rigour;Excellence;Ego;Modesty;Global cooperation;Action research;
Abstract:	Lorem ipsum dolor sit amet, consectetur adipiscing elit. Nam lobortis dictum scelerisque. Nulla in purus at odio egestas tempor. Morbi sed interdum risus. Ut sed erat eros, nec interdum justo. Morbi tellus massa, dapibus eget tempus id, molestie sed dui. In condimentum mollis mi, pellentesque lacinia erat malesuada sed. In adipiscing erat non ipsum scelerisque eu consequat mi posuere. Quisque facilisis arcu nec nisl tempus suscipit. Sed a nisl nec libero egestas mollis sed iaculis est. Curabitur in lacinia ipsum. In hac habitasse platea dictumst. Nullam vulputate tempus dolor, eu posuere enim suscipit ac. Mauris consequat ultrices suscipit. Aenean lacinia consequat iaculis. Phasellus facilisis sollicitudin leo sed pulvinar. In quis semper orci. Quisque ut ligula at orci hendrerit posuere ac vitae enim. Curabitur vel est a est dictum convallis eget ac nulla. Nullam nibh ligula, convallis ut vulputate lobortis, feugiat vitae libero. Pellentesque cursus, nibh a viverra consectetur, ante augue vehicula magna, nec blandit nisi mauris at magna.
Supervisor (s):	Jones, David Bloggs, Joseph

You may amend any of the information provided by clicking the Change button in the relevant area. Note: you may then be required to repeat some of the previous data entry steps of your deposit

Copyright / version information Change

Your thesis contained 3rd party copyright material used without permission of the owner. You have removed the copyright material and submitted both versions of your thesis.

You uploaded the following files: Change

Thesis - complete version
DoeJ.pdf

Thesis - copyright edited version
DoeJ2.pdf

Supplementary file(s)
Portrait.jpg

You may also delete and replace any of the files you uploaded

You requested the following embargoes: Change

You did not request any embargoes

I have checked the above information, submit my thesis

When you are completely satisfied with the information entered, submit your thesis

Step 6 – Deposit License

Read this page carefully. The terms of the Declaration and the Third Party Copyright Statement contained in the License are essentially the same as those on the PG6 or D15 deposit form which you included or will include in your bound print copy.

Step 6 - Deposit Licence

Take me back to previous step

Deposit License

Your agreement with the following declaration is necessary:

Declaration

This thesis is my own work and, to the best of my knowledge and belief, it contains:

- no material previously published or written by another person, except where this is explicitly defined in the acknowledgements;
- no material which to a substantial extent has been accepted for the qualification of any other degree or diploma of a university or other institution of higher learning

Third Party Copyright Statement

I have either used no substantial portions of third party copyright material, including charts, diagrams, graphs, photographs or maps, in my thesis or I have obtained permission for such material to be made accessible worldwide via the Internet. If permission has not been obtained, I have removed the third party copyright material from the digital copy.

I agree - deposit my thesis

I disagree - save my deposit for later

Click I agree if you are ready to proceed. If you click I disagree you will receive a link in an email that will enable you to return to your saved deposit and agree to the license after resolving your queries

What happens next?

The AUT Scholarly Commons Administrator will check your deposit to ensure that the necessary information has been supplied and that the files are readable. If an embargo has been requested, this will be verified against the D18 or PG18 form in the hardcopy thesis.

If no embargo applies, the Administrator will proceed to make your thesis/dissertation/exegesis available on the Internet, normally within 1-2 working days.

For an embargoed work, the Administrator will copy your file(s) to disk and completely remove your work from Scholarly Commons. The disk and the hardcopy will be stored securely in the Library Archive until such time as the embargo is lifted.

When your item has been completely processed by the Administrator, you will receive email notification:

> You deposited: The best little thesis in the known universe
>
> To collection: Masters Theses
>
> Your deposit has been accepted and archived in ScholarlyCommons@AUT, and it has been assigned the following identifier:
> http://hdl.handle.net/123456789/2890
>
> Please use this identifier when citing your deposit.
>
> Many thanks!

You should print this email, which is evidence of having deposited your digital copy, and send it to the University Postgraduate Centre along with your bound copies.

The URL in this email is a persistent link to your work on AUT Scholarly Commons. You should use it to direct other people to your work and/or include it in your CV.

Note: For an embargoed thesis/dissertation/exegesis, you will receive an email from the Administrator confirming that your work has been deposited and that it has been transferred to the Library Archive for the duration of the embargo.

Your thesis/dissertation/exegesis will also be included in the AUT Library catalogue with a link to the digital copy on AUT Scholarly Commons. An embargoed thesis will still be recorded in the Library catalogue but without a link to the digital copy.